

Now Available

QUICK CLEAN ROTARY VALVE

WWW.YOUNGINDS.COM

Rotary Valve Calculator App

# STANDARD FEATURES:

- Heavy Duty construction with 15 PSIG design
- Cast or fabricated construction of iron, carbon steel or 300 series stainless steel
- Round or square flanged connections
- Standard design/operating temperature up to 250 F
- Precision outboard bearings
- Rotor is completely removable from the valve
- Shaft seal attached to the housing Model QC
- Shaft seal attached to the rotor Model CA
- Open access to valve interior
- Removable access door with hand knobs

ADVANCED TECHNOLOGY PROVEN DESIGN

#### WHEN FREQUENT CLEANING IS REQUIRED.

App Store

Young Industries Quick Clean Rotary Valves offer a unique cantilevered design having two bearings on one end of the rotor shaft. The rotor itself is cantilevered from the bearings on the shaft and is completely removable from the valve on the opposite end of the housing. The housing is provided with a removable cover for easy access to the valve interior and removal of the rotor. Young Industries Quick Clean Cantilevered design allows complete access to the valve interior for cleaning.



The Quick Clean Rotary Valve is available as the Model QC and Model CA styles, constructed using Young Industries Model LH or HC Drop-thru Rotary Valve housings, or the Model SE Side Entry Valve housings.

## **QUICK CLEAN**

## **MODEL QC**

The Model QC Rotary Valve is designed for easy removal of the rotor while the shaft seal is retained on the Rotary Valve Housing.



**Access Door For Rotor Removal** 

**Access Door Removed** 

A.

C.



**Rotor Slides Off Shaft For Easy Cleaning** 

D.

B.



**Shaft Seal Is Retained** On The Valve Housing

#### **MODEL QC OPTIONAL FEATURES:**

- · Interior Polish or electro-polish per application requirement
- Hinged access cover
- For larger size valves, removable rotor davit/ puller available
- Transflow® fluidized rotor for handling the most cohesive powders
- Rotor tips can be beveled
- · Replaceable rotor tips of flexible or abrasion resistant materials
- Roller chain drive with parallel shaft TEFC gearmotor is standard with explosion proof motors of any specified manufacturer available
- · Exterior painting and coatings to meet customer specifications when needed



# **QUICK CLEAN ROTARY VALVE**

### **MODEL CA**

The Model CA Rotary Valve uses a chevron shaft seal assembly which is attached to the rotor. This feature allows the shaft seal of the valve to be removed with the rotor for maintenance or cleaning as needed. The Model CA Rotary Valve is used for the most sanitary applications where no tools are needed for complete dis-assembly of product contact parts.

D.



Hinged Access Door For Rotor Removal A.



Pin Removed From Rotor Shaft
To Allow Rotor And Shaft Seal Removal
B.



**Rotor Slides Off Shaft** 



Shaft Seal Is Removed With Rotor For Easy Cleaning of All Product Contact Surfaces

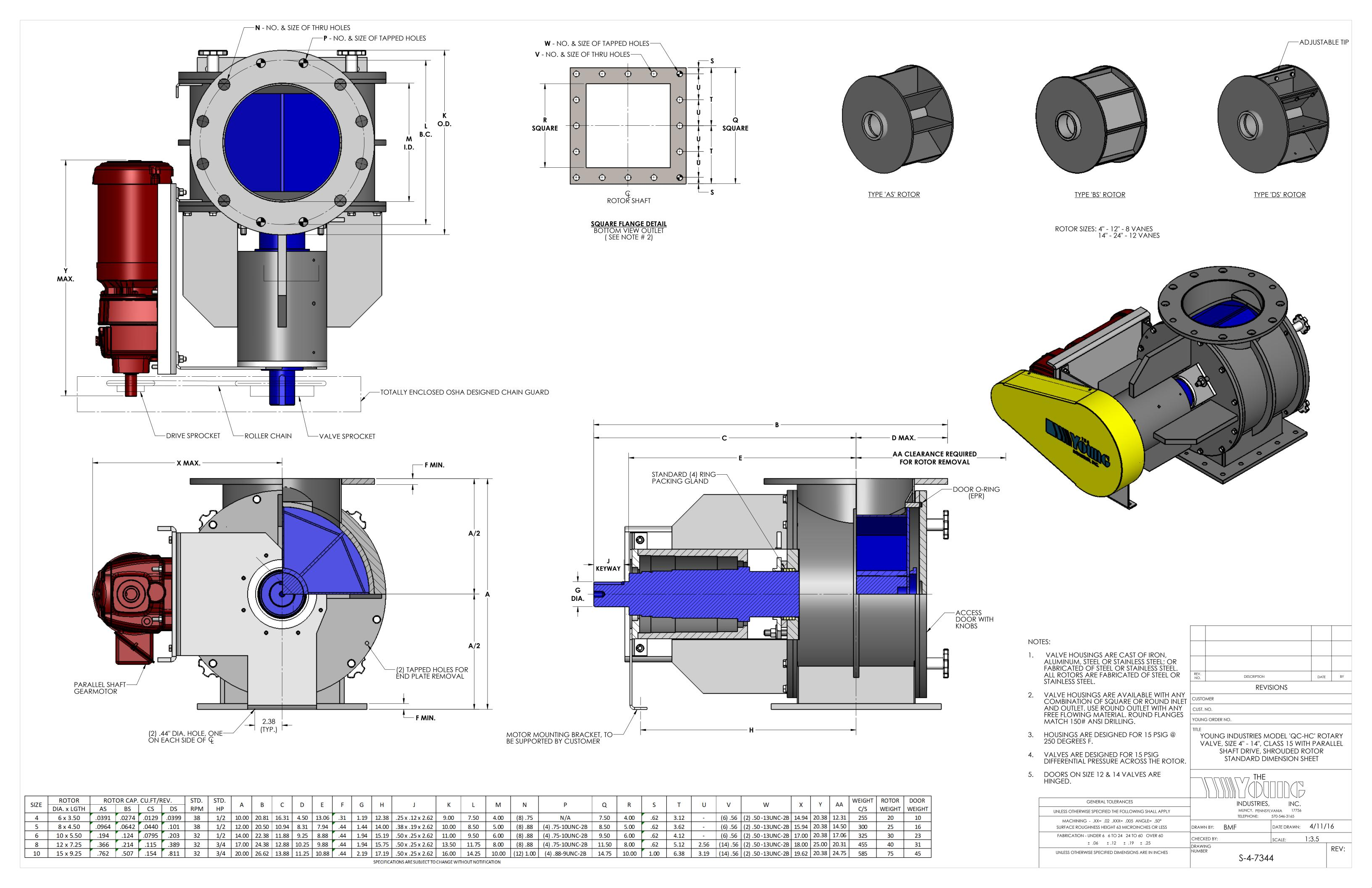
## MODEL CA OPTIONAL FEATURES:

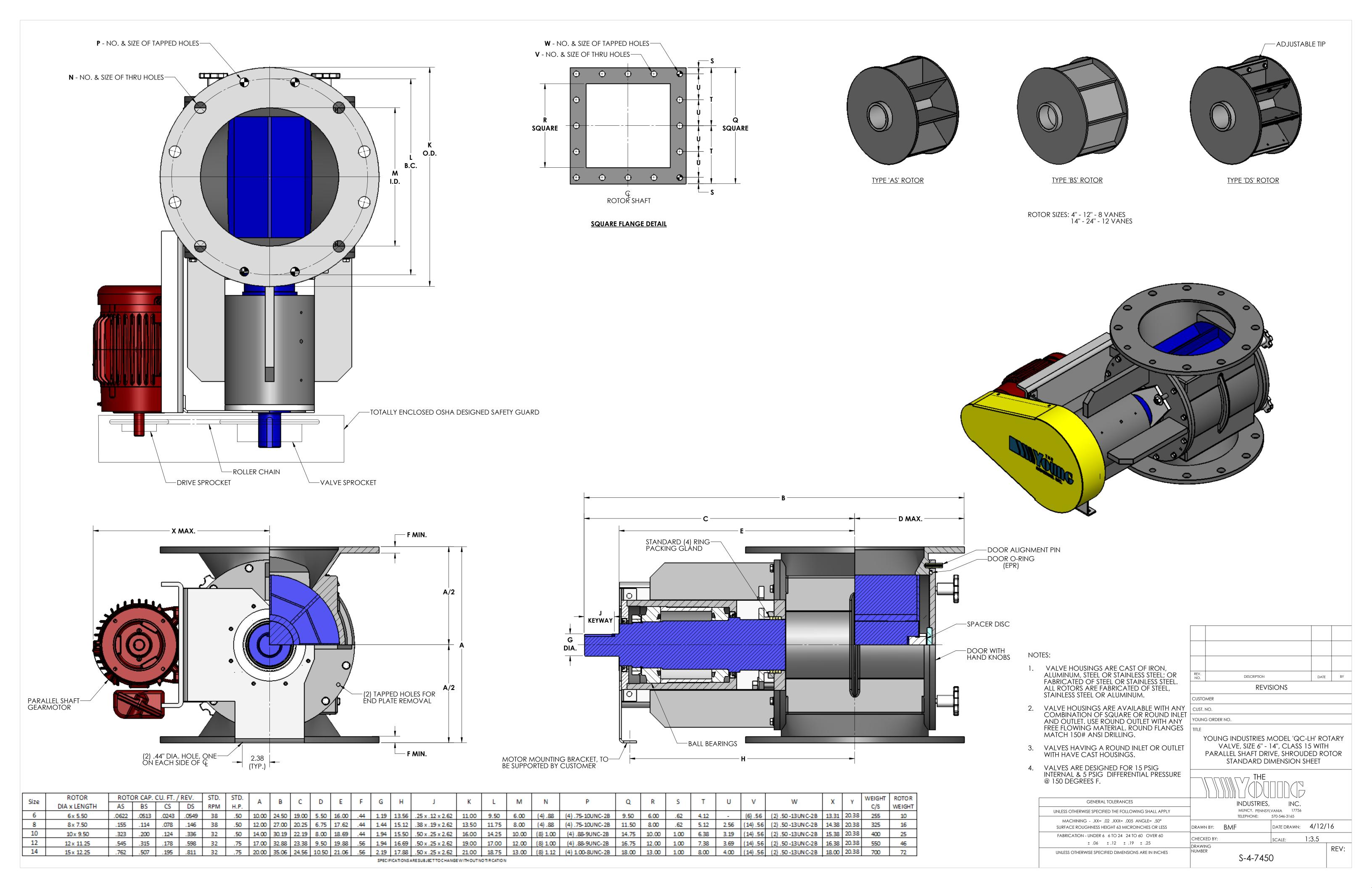
- Interior Polish or electro-polish per application requirement
- Hinged access cover

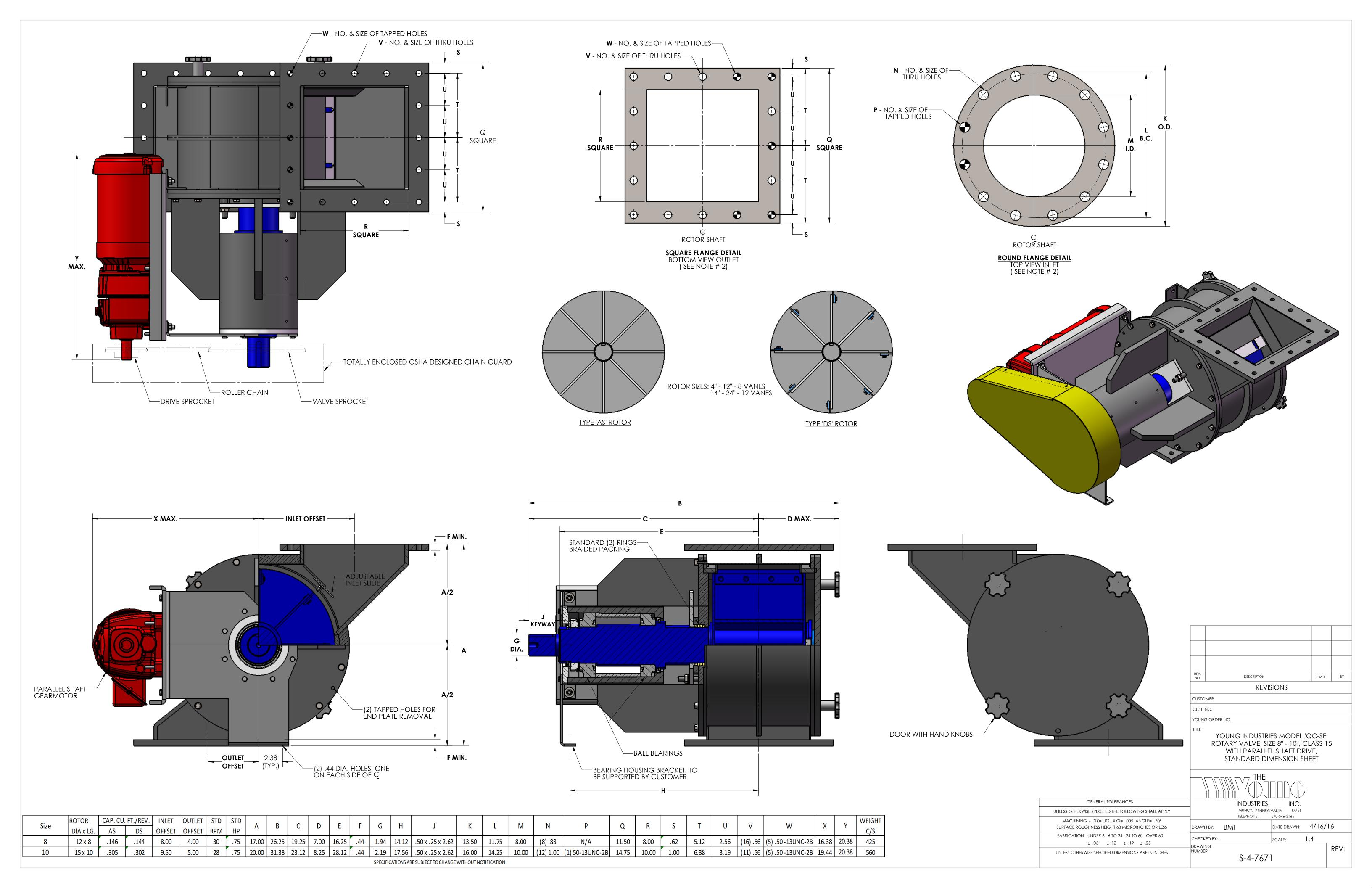
C.

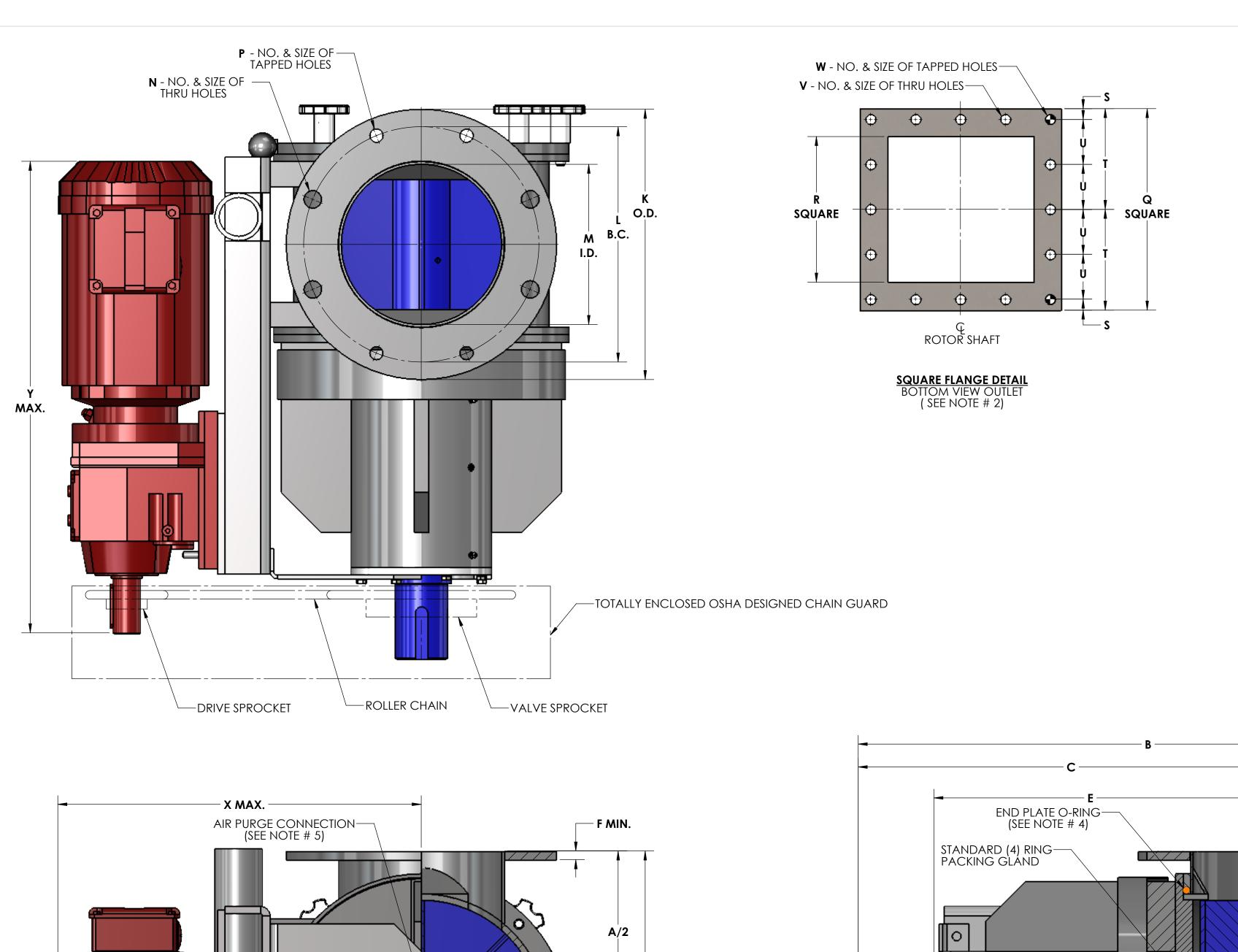
- For larger size valves, removable rotor davit/ puller available
- Transflow® fluidized rotor for handling the most cohesive powders
- Rotor tips can be beveled
- Replaceable rotor tips of flexible or abrasion resistant materials
- Roller chain drive with parallel shaft TEFC gearmotor is standard with explosion proof motors of any specified manufacturer available
- · Exterior painting and coatings to meet customer specifications when needed

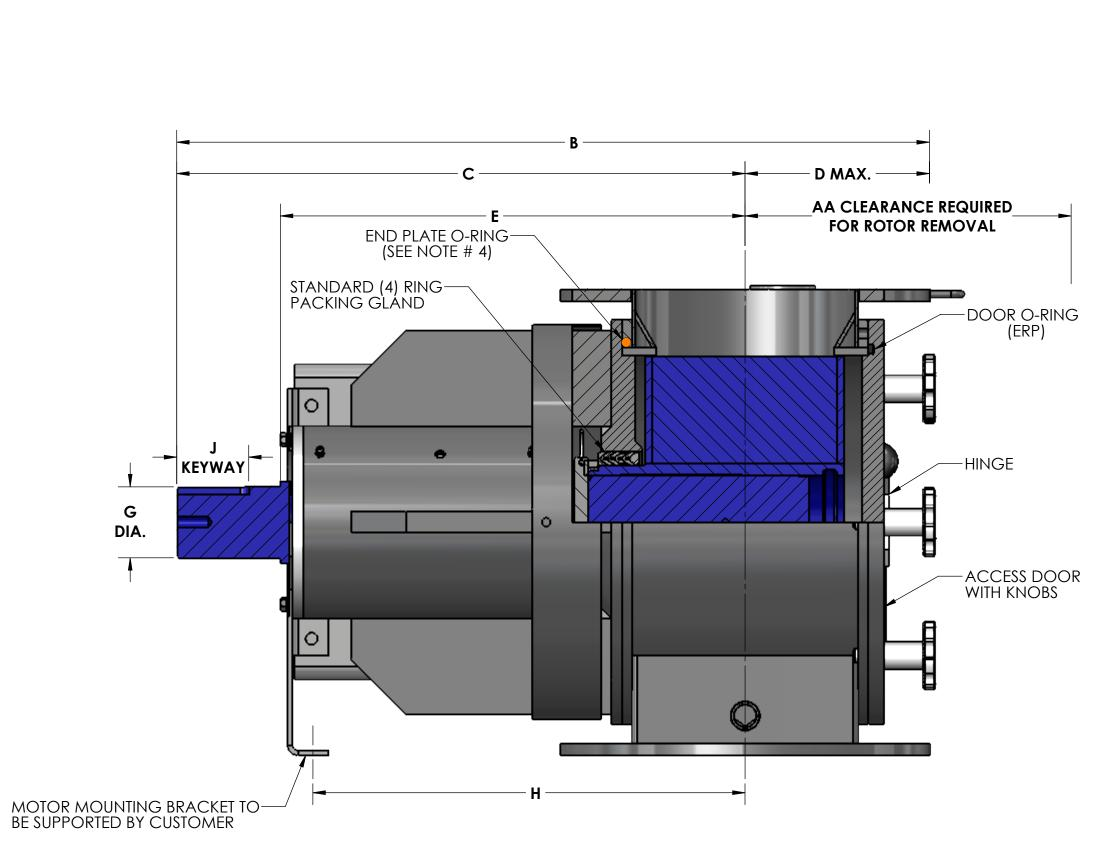












Size	ROTOR	OTOR ROTOR CAPACITY CU. STD			VENT	ENT STD	АВ	CD	E	F	G	Н	J	KL	M N	Р	Q R	S	Т	U	V	W	Х	Y	AA	WEIGHT	ROTOR			
	DIA x LG.	AS	BS	CS	DS	RPM	SIZE	HP																				İ	C/S	WEIGHT
4	6.00 x 3.50	.0374	.0274	.0129	.0343	38	1.25	.50	10.00 19.25	10.31 4.50	7.31	0.31	1.19	1.00	.25 x .12 x 2.62	9.00 7.50	4.00	(8) .75	N/A	7.50 4.00	.62	3.12	N/A	(6) .56	(2) .50-13UNC- 2B	14.94	20.38	12.31	255	20
5	8.00 x 4.50	.0930	.0642	.0440	.0890	38	1.50	.50	12.00 20.50	10.94 8.31	7.94	0.44	1.44	1.25	.38 x .19 x 2.62	10.00 8.50	5.00	(4) .88	(4) .75-10UNC-2B	8.50 5.00	.62	3.62	N/A	(6) .56	(2) .50-13UNC- 2B	15.94	20.38	14.50	300	25
6	10.00 x 5.50	.189	.124	.0795	.184	32	1.50	.50	14.00 22.38	11.88 9.25	8.88	0.44	1.94	1.75	.50 x .25 x 2.62	11.00 9.50	6.00	(4) .88	(4) .75-10UNC-2B	9.50 6.00	.62	4.12	N/A	(6) .56	(2) .50-13UNC- 2B	17.00	20.38	17.06	325	30
8	12.00 x 7.25	.361	.214	.115	.356	32	2.00	.75	17.00 24.38	12.88 10.25	9.88	0.44	1.94	1.75	.50 x .25 x 2.62	13.50 11.75	8.00	(4) .88	(4) .75-10UNC-2B	11.50 8.00	.62	5.12	2.56	(14).56	(2) .50-13UNC- 2B	18.00	20.38	20.31	455	40
10	15.00 x 9.25	.745	.507	.154	.738	32	2.50	.75	20.00 26.62	13.88 11.25	10.88	0.44	2.19	2.00	.50 x .25 x 2.62	16.00 14.25	10.00	(8) 1.00	(4) .88-9UNC-2B	14.75 10.0	00.1	6.38	3.19	(14) .56	(2) .50-13UNC- 2B	19.62	20.38	24.75	585	75
12	17.00 x 11.25	1.182	.670	.259	1.172	32	2.50	.75	22.00 29.75	15.81 12.44	12.06	0.56	2.44	2.25	.62 x .31 x 3.38	19.00 17.00	12.00	(8) 1.00	(4) .88-9UNC-2B	16.75 12.0	00.1	7.38	3.69	(14) .56	(2) .50-13UNC- 2B	20.62	21.38	27.75	860	120
14	19.00 x 12.25	1.578	.940	.438	1.563	32	3.00	.75	24.00 30.75	16.31 12.94	12.56	0.56	2.44	2.25	.62 x .31 x 3.38	21.00 18.75	13.00	(8) 1.12	(4) 1.00-8UNC-2B	18.00 13.0	0 1.00	8.00	4.00	(14) .56	(2) .50-13UNC- 2B	21.56	21.38	30.25	1210	160
,						•	,							•	SPECIFICATIONS /	ARE SUBJECT TO	CHANGE	WITHOUT NOTIF	ICATION	•		•	•		•		•			

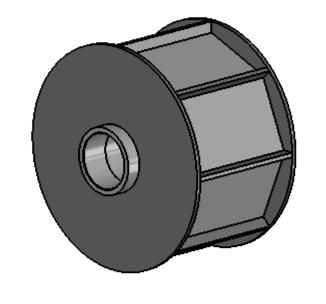
F MIN.

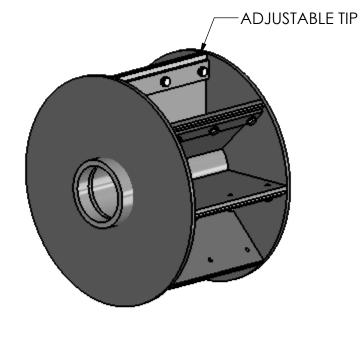
2.38

/— (TYP.) —

(2) .44" DIA. HOLES. ONE—— ON EACH SIDE OF Q

PARALLEL SHAFT— GEARMOTOR



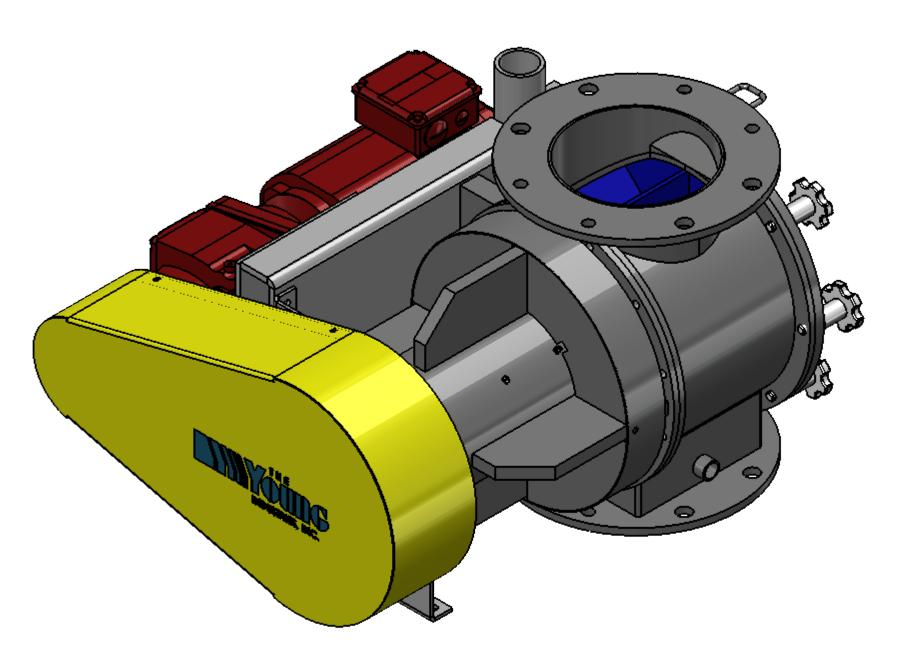


TYPE 'BS' ROTOR

TYPE 'AS' ROTOR

TYPE 'DS' ROTOR

ROTOR SIZES: 4" - 12" - 8 VANES 14" - 24" - 12 VANES



NOTES:	

- 1. VALVE HOUSINGS ARE CAST OF IRON, STEEL OR STAINLESS STEEL; OR FABRICATED OF
- 2. VALVE HOUSINGS ARE AVAILABLE WITH ANY COMBINATION OF SQUARE OR ROUND INLET AND OUTLET. USE ROUND OUTLET WITH ANY FREE FLOWING MATERIAL. ROUND FLANGES CUSTOMER MATCH 150# ANSI DRILLING.
- 3. VALVES ARE DESIGNED FOR 15 PSIG @ INTERNAL PRESSURE AND 5 PSI (MAX) DIFFERENTIAL PRESSURE @ 250 DEGREES F.
- 4. END PLATE 'O' RING IS OPTIONAL AND WILL BE FURNISHED ONLY WHEN SPECIFIED. DOOR 'O' RING IS STANDARD.
- 5. AIR PURGE CONNECTION IS OPTIONAL AND WILL BE FURNISHED ONLY WHEN SPECIFIED.

WILL BE FORMISTIED ONET WHEN STECTIED.	
GENERAL TOLERANCES	INDUSTRIES, INC.
UNLESS OTHERWISE SPECIFIED THE FOLLOWING SHALL APPLY	MUNCY, PENNSYLVANIA 17756 TELEPHONE: 570-546-3165
MACHININGXX= .02 .XXX= .005 ANGLE= .50° SURFACE ROUGHNESS HEIGHT 63 MICROINCHES OR LESS	DRAWN BY: BMF DATE DRAWN:
FABRICATION - UNDER 6 6 TO 24 24 TO 60 OVER 60 + .06 + .12 + .19 + .25	CHECKED BY: SCALE:
	DRAWING NUMBER S_1_6512

STEEL OR STAINLESS STEEL. ALL ROTORS ARE FABRICATED OF STEEL OR STAINLESS STEEL. DESCRIPTION DATE BY

REVISIONS

CUST. NO.

YOUNG ORDER NO.

YOUNG INDUSTRIES MODEL 'CA-HC' ROTARY

VALVE, SIZE 4" - 14", CLASS 15 WITH PARALLEL SHAFT DRIVE, SHROUDED ROTOR STANDARD DIMENSION SHEET

10/13/17 1:3.5

REV: 5-4-6512

